ddite Metrology Made Simple

Additel 762 **Automated Hydraulic Pressure Calibrator**



- Automated pressure generation and control to 15,000 psi (1,035 Bar)
- Accuracy to 0.01%FS
- Dual-range manual or auto select
- Control stability 0.005%FS
- Portable designed for use in the field and in the lab
- Control by optional external pressure modules
- Supports two external pressure modules
- Wi-Fi, LAN, Bluetooth, USB and Ethernet communication
- Full HART field communicator
- HART and PROFIBUS communication
- Data logging and task management
- Patented electric pump technology

OVERVIEW

The Additel 762 Automated Pressure Calibrator is unlike any other pressure calibrator on the market. This revolutionary product is a complete turnkey solution for automation of pressure calibration work up to 15,000 PSI.

Designed for use in both the field and the laboratory, the portability and accuracy of this state-of-the-art product will quickly become the favorite go-to calibrator for lab personnel and field technicians alike.

With fully automated support for calibration of pressure transmitters, switches, dial and digital gauges and sensors, including HART/PROFIBUS devices in conjunction with a fully integrated task feature, data collection and Wi-Fi connectivity, we had our customer's needs in mind when designing our most capable pressure calibrator to date.

Rev # 20241115

Dual-Range Accuracy to 0.01% FS

The ADT762 includes the unique ability to automatically switch between different internal calibrations depending on the current control pressure of the ADT762. Additel provides calibrations unique to each ADT762 for ranges of 0-3,000 PSI (200 Bar) and 0-10,000 PSI (700 Bar) in the GP10K base model and 0-6,000 PSI (420 Bar) and 0-15,000 PSI (1,035 Bar) in the GP15K model. As the calibrator is pressurized, it will automatically select the control and measurement specification based on the specific pressure range. Pressure calibration range selection can be set to "auto" mode so the calibration range is automatically selected by the ADT762 based on the set point pressure, or the calibration range can be manually selected.



Built-in Auto-Purge Application

Purging hydraulic calibration systems can be challenging and time consuming. The ADT762 has been designed with an integrated auto-purge system that saves time, money and frustration by completely automating the removal of air from the system. With the push of a button, the ADT762 quickly manages the system purging. This helps to free up time for technicians to attend to other needs.



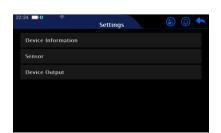
Documented Task Feature

The powerful documented calibration task application allows users to quickly create and execute tasks without the need for a PC or tablet. The ADT762 automatically analyzes errors, generates test reports, while storing results locally. The Additel 762 can support up to 1000 documented tasks which can be stored and recalled at any time to help save time and money.



Dual-Mode HART Communication

HART pressure transmitters can be directly maintained and calibrated without any other equipment or tools. The ADT762 provides an automatic HART calibration mode as well as a manual mode. This dual-mode HART communication function not only provides an efficient and convenient interoperability mode for DUT, but also supports access to a fully HART capable calibrator.



Email: sales@additel.com





•



Pressure Specifications

Metrology Made Simple

Model Specification	ADT762 Automated Hydraulic Pressure Calibrator		
Pressure Range	15-10,000 psi (1-700 Bar) and 15-15,000 psi (1-1,035 Bar)		
Range Selection	Manual 3K psi, 10K psi or auto-range for the GP10K and Manual 6k psi, 15K psi or auto-range for the GP15K		
Accuracy	GP15K: 0~15,000 psi, 0.01%FS ^[2] GP15K: 0~6,000 psi, 0.01%FS ^[2]	GP15K: 0~15,000 psi, 0.02%FS ^[2] GP15K: 0~6,000 psi, 0.02%FS ^[2]	
	GP10K: 0~10,000 psi, 0.01%FS ^[2] GP10K: 0~3,000 psi, 0.01%FS ^[2]	GP10K: 0~10,000 psi, 0.02%FS ^[2] GP10K: 0~3,000 psi, 0.02%FS ^[2]	
Resolution	7 digits	6 digits	
Measurement Units	Pa, hPa, kPa, mPa, bar, mbar, psi, mmHg@0°C, cmHg@0°C, mHg@0°C, inHg@0°C, inH2O@4°C, mmH2O@4°C, cmH2O@4°C, mmH2O@20°C, cmH2O@20°C, mH2O@20°C, inH2O@20°C, inH2O@20		
Maximum External Load Capacity	Max: 80 ml@60 MPa, 60 ml@100 MPa, 50 ml recommend		
Reservoir	Max: 350 ml, built-in filter		
Control Stability [1]	0.005%FS from 100 to 15,000 psi		
Stability Duration	> 5 min		
Pressure Module	Built-in one module with dual range		
External Control Pressure Module	See the following "External Control Pressure Module Specification and Compatibility" table		
External Measurement Pressure Module	All ADT161 pressure modules		

^[1] Control Stability is based on the range selection or external module

Electrical Specifications

Model Specification	Range	Resolution	Accuracy	Note	
mA Measure	-25 to 25 mA	0.1 μΑ	± (0.008%RD + 1.0 μA)	Impedance <10 Ω	
IIIA Medadie	-50 to 50 mA	0.1 μΑ	± (0.008%RD + 2.0 μA)		
V Measure	-300 to 300 mV	1 μV	$\pm (0.008\% RD + 6 \mu V)$	Impedance <1 GΩ	
V Measure	-5 to 5 V 20 μ V $\pm (0.008\% RD + 100 \mu V)$				
(Auto-ranging)	-12 to 12 V	100 μV	$\pm (0.008\% RD + 320 \mu V)$	Impedance >1 MΩ	
	-30 to 30 V	100 μV	± (0.008%RD + 600 μV)		
Loop Power Source	24 V	N/A	±1 V	50 mA (Max Loading)	
mA Source	0 to 2.5 mA or 2.5 to 25 mA	0-2.5 mA: 0.05μA 0-25 mA:0.5μA	0-2.5 mA: 0.008%RD + 0.2 μA 0-25 mA: 0.008%RD + 1.0 μA	20 mA @ 1 KΩ	
Power Source	16 to 30 V	1 V	±1 V	70 mA (Max Loading)	
V Source	0 to 16 V	0.25 mV	0.008%RD + 500 μV		
Pressure Switch	Mechanical Switch, Live Mechanical Switch, NPN Switch, PNP Switch	N/A	N/A	Response time<10 ms. If the switch is live, voltage range will be (3-30) V	
Temperature Compensation	18 °C to 28°C				
Temperature Coefficient	Outside of 18 °C to 28 °C: <± 0.0005%RD + 0.00005%FS/°C				
Misuse Protection	Up to 30 V on any two sockets				
Pressure Switch Test	•				
HART / PROFIBUS PA			•		

Supported





03

^[2] Pressure range capabilities are dependent on model. See ordering info.

•



External Control Pressure Module Specification and Compatibility

Specification	Pressure Range				
Model	(psi)	(bar)	Accuracy	Pressure Type	Media
ADT161-01-GPXX for 0.01%FS	1,000	70	0.01% FS	Gauge	G,L
	1,500	100	0.01% FS	Gauge	G,L
	2,000	140	0.01% FS	Gauge	G,L
	3,000	200	0.01% FS	Gauge	G,L
	5,000	350	0.01% FS	Gauge	G,L
	10,000	700	0.01% FS	Gauge	G,L
	15,000	1000	0.01% FS	Gauge	G,L
ADT161-02-GPXX for 0.02%FS	1,000	70	0.02% FS	Gauge	G,L
	1,500	100	0.02% FS	Gauge	G,L
	2,000	140	0.02% FS	Gauge	G,L
	3,000	200	0.02% FS	Gauge	G,L
	5,000	350	0.02% FS	Gauge	G,L
	10,000	700	0.02% FS	Gauge	G,L
	15,000	1000	0.02% FS	Gauge	G,L



General Specifications

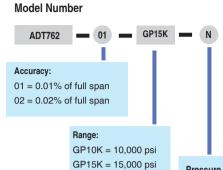
Specification	Description	
User Interface	Color touch screen and keypad operation	
Display	7" TFT touch screen 800 x 480 color	
Enclosure IP Rating	IP31	
Power	Dedicated lithium battery or power adapter	
Battery	Rechargeable Li-Ion battery, typically 12 hours of operation, less than 5 hours recharge.	
Weight	28 lbs (12.8 kg) without media	
Media	Sebacate oil	
Size	11.81 x 8.66 x 7.56 in (300 x 220 x 192 mm)	
Communications	USB, LAN, Bluetooth, Wi-Fi and Ethernet	
HART Communication	Read, configure and calibrate HART devices - DD files updated periodically	
Data Storage	> 8 GB	
Data Logging	Up to 1,000,000 readings (data and time stamped)	
Task Documentation	Up to 1,000 tasks can be stored with data	
Automation Functions	Switch test, auto step, leak test	
User Interface Localization	English, German, French, Italian, Spanish, Portuguese, Chinese, Japanese, and Russian	
Pump Life	> 1,000,000 cycles	
	Operating temperature: 32 °F to 122 °F(0 °C to 50 °C)	
Environmental Specifications	Storage temperature: -20 °C to 60 °C (-4 °F to 120 °F)	
	Humidity: <90%, non-condensing	
Certification	ISO 17025 accredited certificate of calibration with NIST-traceable data	
Compliance	CE	
Software Compatibility	ACal, Additel Land and Additel Link for access via mobile application	
Warranty	1 year	
Hose & Filter End of Life	The estimated End of Life (EOL) expectancy for all accessory hoses and filters (pneumatic and hydraulic) is approximately 10 years and should be replaced at the first sign of wear or damage.	

Rev # 20241115

Addite

Metrology Made Simple

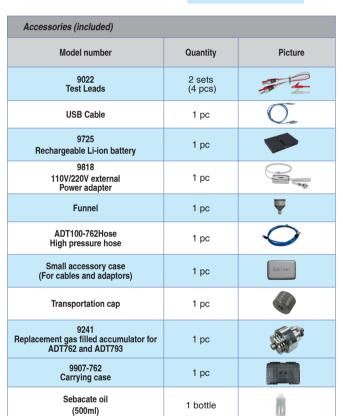
ORDERING INFORMATION



Pressure port type: N - 1/4 NPT female N2 - 1/2 NPT female B - 1/4 BSP female

B2 - 1/2 BSP female M - M20X1.5 female

M - M20X1.5 fer	na



0.0000

Optional Accessories		
Model number	Description	Picture
ADT107-X-KIT	Includes dual ports manifold (15,000 psi), and zero return communication cable	4:-11
ADT161	Pressure modules see pg. 4	J
ADT100-762-X	ADT762 right angle connector	
9241	Replacement gas filled accumulator for ADT762 and ADT793	
9201	Sebacate oil (1-Liter)	Û

05

O rings for liquid storage tank 3.5*1.2-NBR70

O rings for right angle connector

5*1.5-NBR70

9060

Pressure module connection cable

ADT100-762-X

ISO17025 accredited

calibration certificate

5 pcs

5 pcs

1 pc

1 pc

1 pc

0

0